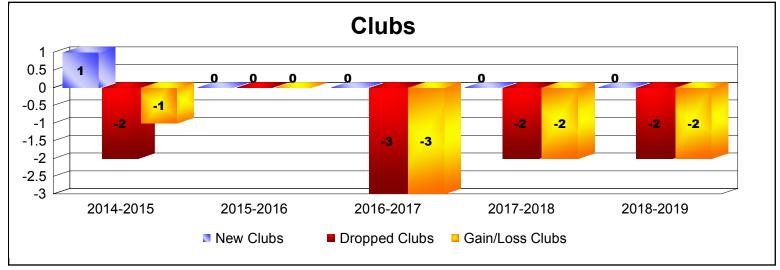
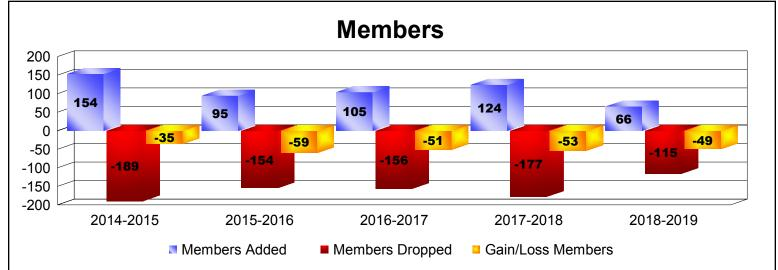
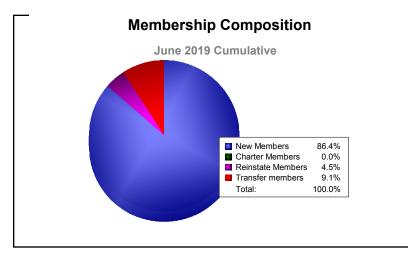
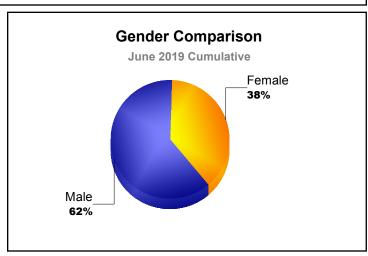
District 36 R As of June 2019 Cumulative

Year	New Clubs	Dropped Clubs	Gain/ Loss Clubs	New Members	Charter Members	Reinstate Members	Transfer Members	Total Member Added	Total Members Dropped	Gain/ Loss Members
2014-2015	1	-2	-1	112	21	15	6	154	-189	-35
2015-2016	0	0	0	84	3	3	5	95	-154	-59
2016-2017	0	-3	-3	89	2	6	8	105	-156	-51
2017-2018	0	-2	-2	91	3	3	27	124	-177	-53
2018-2019	0	-2	-2	57	0	3	6	66	-115	-49
Average	0	-2	-2	87	6	6	10	109	-158	-49









MBR0065 Page 1 of 1 10/3/2019 3:11:30PM